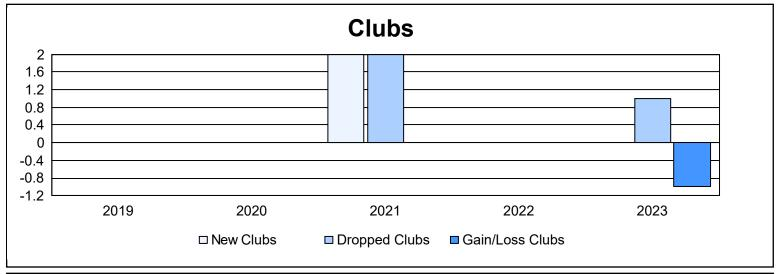
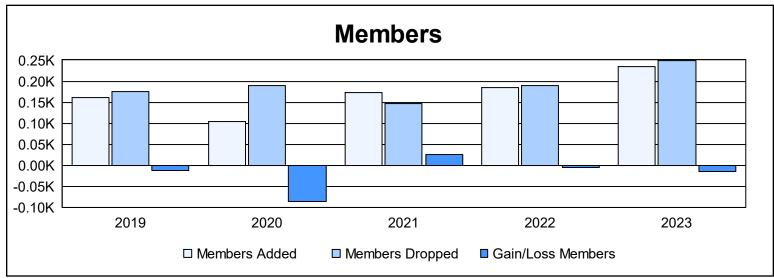
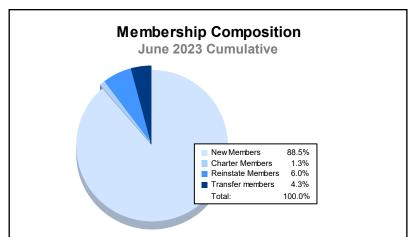
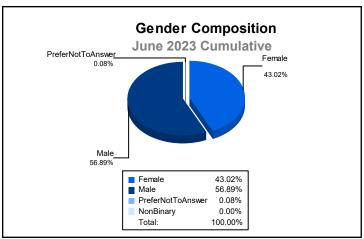
District A 3 As of June 2023 Cumulative

Year	New Clubs	Dropped Clubs	Gain/ Loss Clubs	New Members	Charter Members	Reinstate Members	Transfer Members	Total Member Added	Total Members Dropped	Gain/ Loss Members
2018-2019	0	0	0	138	0	17	7	162	175	-13
2019-2020	0	0	0	89	2	8	6	105	190	-85
2020-2021	2	2	0	86	68	7	12	173	147	26
2021-2022	0	0	0	167	2	6	9	184	190	-6
2022-2023	0	1	-1	208	3	14	10	235	249	-14
Average	0	1	0	138	15	10	9	172	190	-18









MBR0065 Page 2 of 2 9/8/2023 4:11:27PM